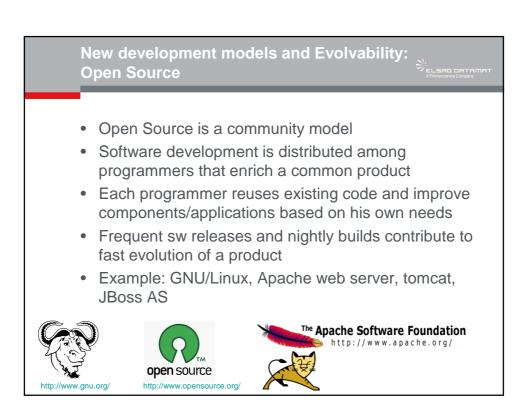
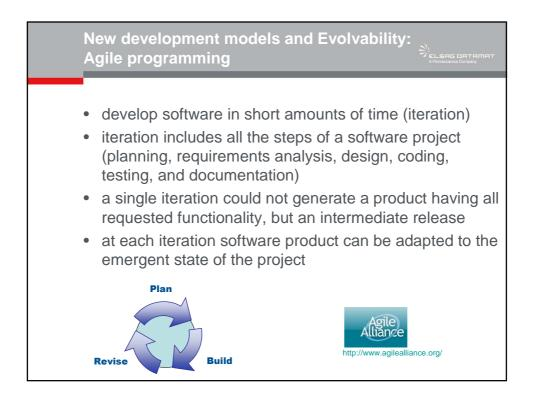


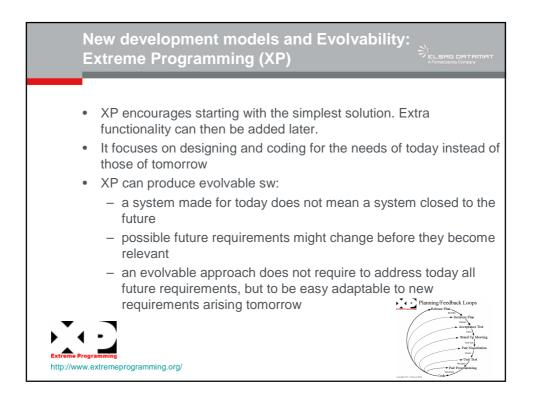
Component based architectures & Evolvability

- A component-based application is evolvable if it is easily possible to exchange individual components without changing the others.
- Component "distance" is increasing:
 - a first stage all components were contained inside a file
 - in a second stage components have been spread out over a file system
 - the third stage is based upon components distributed over the network
 - in a fourth stage web-based service components are located in different administrated networks and domains, or the Internet (Web 2.0)

OASIS 🕅

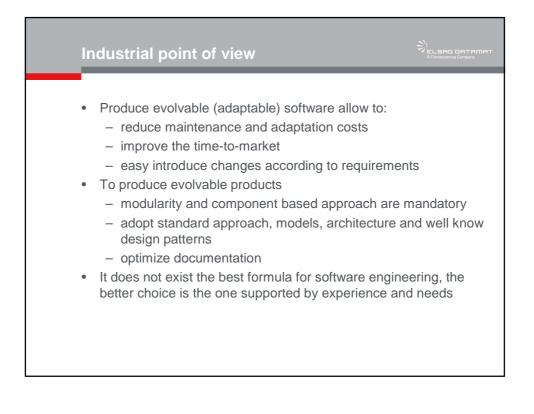






Impact of sw Evolvability in Resilience systems

- an evolvable software can be:
 - easily adapted to new security requirements
 - fast to react to new threat
 - clustered and virtualized
- open sources evolution leverage to the experiences of all communities and users
- fast-iteration model reduce the time-to-react of a sw solution
- distributed component architecture spread services on the network increasing separation and reorganization



Industrial point of view: evolvability best practices

- new requirements are inevitable
- minimize the effort and the time to adapt to changing requirements
- changes of sw needs discipline:
 - compliance to standards (using widely accepted tools, models and processes)
 - simplicity (by adopting well know practices in design and implementation)
 - modularity (by using components)
 - openness (by allowing the sw to be adaptable in next releases)
 - clearness (provide documentation not only of the sw, but about its evolution too, face-to-face interactions)

